

Introduction to North America 20 September 2023



A Leader in the Arabian-Nubian Shield Game On in Ethiopia and Saudi Arabia 5Moz Au-Eq Developments and Growing

Presentation by Executive Chairman Harry Anagnostaras-Adams at the Gold Forum Americas in Denver, Colorado on Wednesday 20 September at 9.10am (4.10pm London time). The live and recorded webcast of his presentation can be accessed at: https://www.goldforumamericas.com/company-session/3135/





Disclaimer



The information contained in this document ("Presentation") has been prepared by KEFI Gold and Copper plc (the "Company"). While the information contained herein has been prepared in good faith, neither the Company nor any of its shareholders, directors, officers, agents, employees or advisers give, have given or have authority to give, any representations or warranties (express or implied) as to, or in relation to, the accuracy, reliability or completeness of the information in this Presentation, or any revision thereof, or of any other written or oral information made or to be made available to any interested party or its advisers (all such information being referred to as "Information") and liability therefore is expressly disclaimed. Accordingly, neither the Company nor any of its shareholders, directors, officers, agents, employees or advisers take any responsibility for, or will accept any liability whether direct or indirect, express or implied, contractual, tortious, statutory or otherwise, in respect of, the accuracy or completeness of the Information or for any of the opinions contained herein or for any errors, omissions or misstatements or for any loss, howsoever arising, from the use of this Presentation.

This Presentation may contain forward-looking statements that involve substantial risks and uncertainties, and actual results and developments may differ materially from those expressed or implied by these statements. These forward-looking statements are statements regarding the Company's intentions, beliefs or current expectations concerning, among other things, the Company's results of operations, financial condition, prospects, growth, strategies and the industry in which the Company operates. By their nature, forward-looking statements involve risks and uncertainties because they relate to events and depend on circumstances that may or may not occur in the future. These forward-looking statements speak only as of the date of this Presentation and the Company does not undertake any obligation to publicly release any revisions to these forward-looking statements to reflect events or circumstances after the date of this Presentation.

This Presentation should not be considered as the giving of investment advice by the Company or any of its shareholders, directors, officers, agents, employees or advisers. Each party to whom this Presentation is made available must make its own independent assessment of the Company after making such investigations and taking such advice as may be deemed necessary.

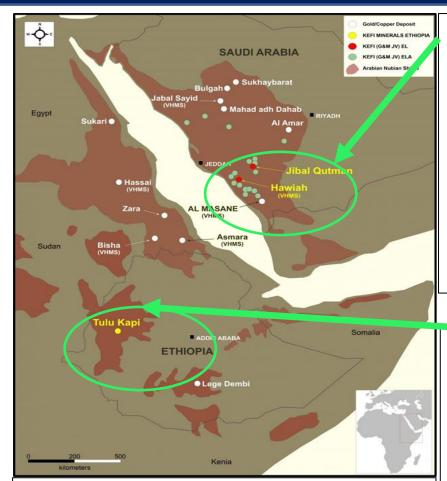
Neither this Presentation nor any copy of it may be (a) taken or transmitted into Canada, Japan, the Republic of Ireland, the Republic of South Africa or the United States of America (each a "Restricted Territory"), their territories or possessions; (b) distributed to any U.S. person (as defined in Regulation S under the United States Securities Act of 1933 (as amended)) or (c) distributed to any individual outside a Restricted Territory who is a resident thereof in any such case for the purpose of offer for sale or solicitation or invitation to buy or subscribe any securities or in the context where its distribution may be construed as such offer, solicitation or invitation, in any such case except in compliance with any applicable exemption. The distribution of this document in or to persons subject to other jurisdictions may be restricted by law and persons into whose possession this document comes should inform themselves about, and observe, any such restrictions. Any failure to comply with these restrictions may constitute a violation of the laws of the relevant jurisdiction.

Note: All references to \$ within this presentation refer to US dollars. Due to rounding, numbers presented throughout this Presentation and other documents may not add up precisely to the totals provided and percentages may not precisely reflect the absolute figures.



Enterred Arabian-Nubian Shield 2008 Focused on Saudi Arabia and Ethiopia





KEFI'S Projects and other selected projects in the Arabian-Nubian Shield

SAUDI ARABIA:

- 2008 JV WITH AL RASHID FAMILY OFFICE
- LARGEST EXPLORER BEFORE RECENT ARRIVALS
- 2 DISCOVERIES ADVANCING TOWARDS FINAL FEASIBILITY:
 - HAWIAH (COPPER & GOLD) (PFS COMPLETED)
 - JIBAL QUTMAN (GOLD) (PFS COMPLETED)
- TOTAL RESOURCE BASE 3M oz (Au eq) AND GROWING
- PIPELINE OF GOLD AND BASE METAL PROJECTS

ETHIOPIA:

- 2017 JV WITH GOVERNMENT
- 144Koz/YEAR OPEN PIT READY FOR CONSTRUCTION
- 1.7Moz HIGH-GRADE GOLD 2.1g/t O/P AND 5.5g/t U/G
- NOW CLOSING US\$390M PROJECT FUNDING FOR LAUNCH
- PIPELINE OF GOLD, BATTERY AND BASE METAL PROJECTS



Industry Now Arriving







Why Ethiopia Now?





BBC: "The pace of change in Ethiopia has been so fast since Dr Abiy Ahmed became Prime Minister it is almost like observing a different country"

BBC: "Mr Abiy lifted the state of emergency, ordered the release of prisoners, allowed dissidents to return home and unblocked hundreds of websites and TV channels.



2023 REGULATORY REFORMS

- CAPITAL AND CURRENCY CONTROLS EASED
- TRANSPARENT LICENCING INTRODUCED

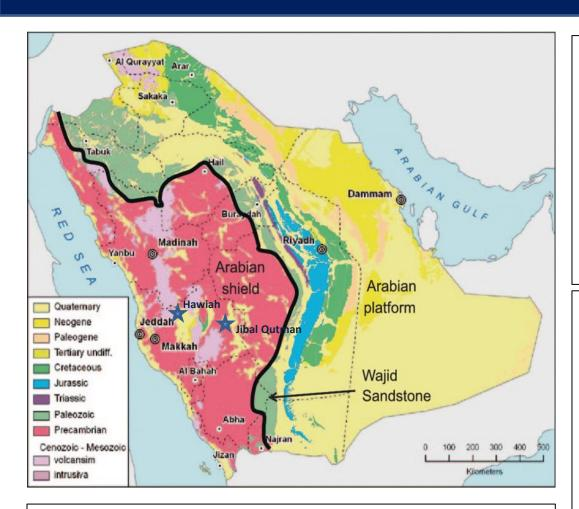
2023 STRATEGIC INITIATIVES:

- ETHIOPIAN MEMBERSHIP OF KEFI'S BANK
- SECURITY INSTALLED FOR PRIORITY PROJECTS



Why Saudi Arabia Now?





The Arabian Shield covers nearly one-third of Saudi Arabia

Licencing system streamlined and transparency enhanced

The National Industrial Development and Logistics Program aims for the growth to capture of maximum value in mining sector

Source www.vision2030.gov.sa

Saudi Industrial development Fund: Prioritised financing mining projects

Financing the final stage of the exploration process, which includes feasibility and development.

Source: www.sidf.gov.sa





Capital Markets Turning to Ethiopia Sep 2023 Allied Gold IPO, Largest in a Decade Allied Gold's Kurmuk Project vs KEFI's Tulu Kapi

	KEFI	Allied Gold	
Code	KEFI.L	AAUC.TO	
Project	Tulu Kapi	Kurmuk	
Ownership	70-80%	93%	
Total resources	20.2Mt at 2.65 g/t Au for 1.72 Moz Au	65.7Mt at 1.7 g/t Au for 3.6 Moz Au	
Proven, probable reserves	15.3Mt at 2.1 g/t Au for 1.06 Moz Au	52.8Mt at 1.53 g/t Au for 2.6 Moz Au	
Planned production, oz pa	190,000	240,000	
	Including open-pit and underground		
AISC, US\$/oz	855	844	
NPV ₅ , post-tax, US\$ m	320	548	
Initial capital costs, US\$ m	285	500	
Expected start-up	2025	2026	
Funding	Regional Banks and Investors	IPO monies and operating cashflows	
Note: NPVs and initial capital costs	stated unlevered. All figures based on a gold price	of US\$1,568/oz	

- Allied Gold listed on the TSX in Sep 2023 raising US\$267M to develop its Ethiopian project Kurmuk
- KEFI assembled its Ethiopian development finance in subsidiaries, from regional banks and investors



Capital Markets Turning to Saudi Arabia 2022 Saudi IPO AMAK Mkt Cap + \$1B AMAK's Al Masane + Jabal Guyan vs KEFI's Hawiah + Jibal Qutman

	AMAK	GMCO (KEFI)	
Copper-Gold Mine/Project	Al Masane UG	Hawiah OP + UG	
Mineral Resources	8.6Mt @ 1.0% Cu, 5.0% Zn, 1.0g/t Au, 38g/t Ag	29Mt @ 0.89% Cu, 0.94% Zn, 0.7g/t Au, 10g/t Ag	
Processing Plant	0.8Mtpa Operating	2.0Mtpa PFS	
Gold Mine/Project	Jabal Guyan OP	Jibal Qutman OP	
Mineral Resources	2.6Mt @ 2.9g/t Au, 242 Koz	28.4Mt @ 0.8g/t Au, 733Koz Au	
Processing Plant	0.3Mtpa Operating	2.0Mtpa DFS	

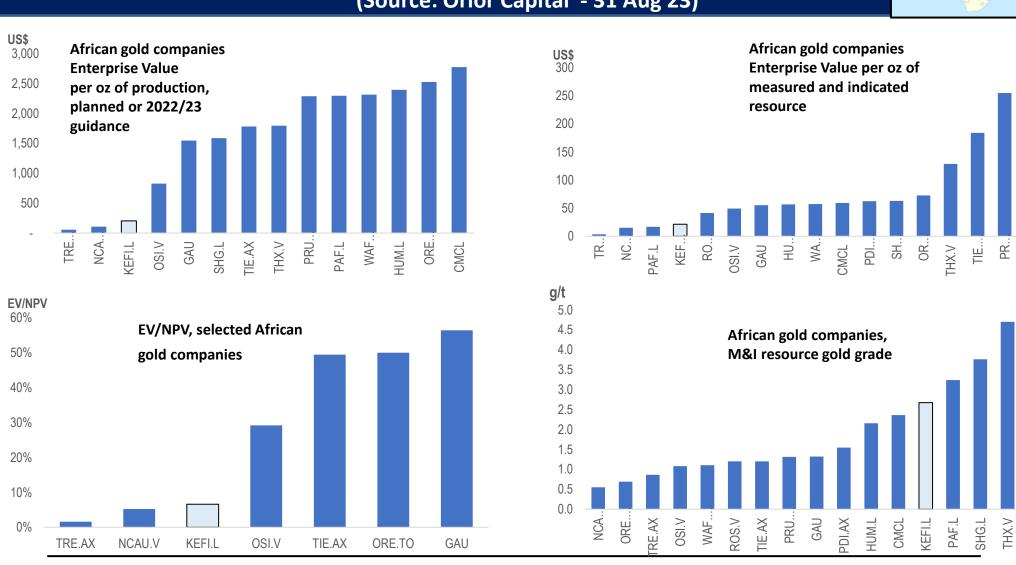
- AMAK (Al Masane Al Kobra Mining Company) is listed on Saudi Stock Exchange and has a market cap of 2\$1.3 billion
- KEFI is listed on AIM with a market cap of only ¹£27M (\$35M)
- KEFI plans to own 25-30% of GMCO and also owns majority of the 1.7Moz Tulu Kapi Gold Project in Ethiopia
- Hawiah has lower grades to Al Masane but a 3X larger resource
- Jibal Qutman resource has 3X more ounces of gold



Attractive Valuation vs. Peer Group of African Gold Companies



(Source: Orior Capital - 31 Aug 23)





KEFI Board of Directors

Industry-Specialists for Region





Harry Anagnostaras-Adams – Executive Chair – B. Comm, MBA, Fellow of Australian Institutes of Management & Company Directors
Harry was founder or co-founder of Citicorp Capital Investors Australia, investment company Pilatus Capital, Australian Gold Council, EMED Mining,
KEFI Minerals and Cyprus-based Semarang Enterprises. He has overseen a number of start-ups in those and their related organisations principally
through the roles of Chairman, Deputy Chairman or Managing Director. He qualified as a Chartered Accountant early in his career while working with
PricewaterhouseCoopers.



John Leach – Finance Director – BA Economics, MBA, CA (Australia & Canada)

John has over 25 years' experience in senior executive positions in the mining industry internationally and is a former non-executive Chairman of Australian-listed Pancontinental Oil and Gas NL. He is a Chartered Accountants in Australia and Canada, and is a Fellow of the Australian Institute of Directors.



Mark Tyler – Non-Executive, Chair Audit and Remuneration Committee – BSc (Eng) Mineral Processing, GDE (Mineral Economices)

Mark has over 20 years of mining finance experience, having participated in mining equity investments at the IDC of South Africa and as the Co Head of Resources Finance and subsequently a resources investment banker in London for Nedbank, a South African bank. He is currently also a resources adviser to Exotix Capital, an emerging markets investment bank and the London representative for Auramet International, an international precious metals financier.



Richard Robinson – Non-Executive – Master of Mineral Economics Queen's University (Can); B. Computer Science University of Natal (South Africa). Non-Executive Director also on Joint Venture Operating Company Boards

Richard has over 40 years in the gold, platinum, base metal and coal industries, with over 20 years at Gold Fields of South Africa where he had responsibility for gold operations and exploration, base metals and coal operations, and the group commercial activities. His experience also includes being Managing Director of Normandy LaSource, Non-Executive Chairman of the private Swiss multinational Metalor Technologies International and Non-Executive Director of Recylex



Alistair Clark - Non-Executive - Doctor of Philosophy, Bachelor of Science

2001-2021 Managing Director, Environment and Sustainability Department at the European Bank for Reconstruction and Development (EBRD), undertaking Environmental and social Appraisals of over 5,000 projects in diverse sectors, and oversaw the development of the 5-year policy frameworks for environmental and social issues under which the institution can operate. Developed the Annual Sustainability Report which details the Bank's Environmental, Social and Governance (ESG) of its internal and investment activities



Corporate Snapshot



Capital Structure (AIM:KEFI)

Share price - 12 mth 0.4p - 1.5p

Current share price 0.7p

Market cap £35M (\$44M)

NPV/share of 3 Advanced

Projects 4.1p*

Directors

Harry Anagnostaras Executive Chair

John Leach Finance Director

Mark Tyler NED

Richard Robinson NED

Alistair Clark NED

Shareholders over 3% excluding nominees

Management - 7.0%

RAB Capital - 3.5%

Snapshot

- Circumstances in both countries restricted progress until 2021
- Both countries pivoted positively since early 2022
- 5M oz gold equ (2.3M oz net to KEFI)
- All orebodies open for expansion
- Additional pipeline of Gold, Copper and Lithium exploration
- Planning to build a series of new mines and explore aggressively
- Development financing already arranged
- First development is Tulu Kapi Gold in Ethiopia
- Project Funding is arranged via subsidiaries
- Construction to start end-23 and production from end-25
- Net Op Cash Flow to KEFI US\$105M* p.a. (£82M) from 1st project
- Net Cash Flow to KEFI US\$50M pa (£40M) from 1st project
- NPV of KEFI's share of the 3 projects: \$261M* (£205M)
- Group production expected to grow to >340Kozs (Au Eq) p.a 2027

Share data at 31 August 2023. Net operating cash flow, NPV and production profile figures are estimates.

*Assumed Metal Prices are Standard & Poors 12 August Long Term Consensus analyst forecasts:

e.g. Gold \$1,850/oz and Copper US\$9,460/t.



Appendices-Corporate



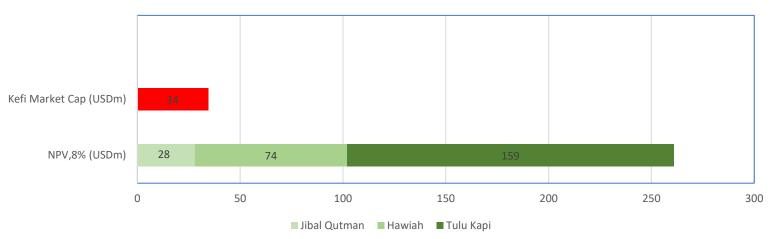




Deeply Discounted Valuation Market Cap 14% of KEFI NPV







Assumptions: 2023 NPV's of advanced projects Jibal Qutman (JQ), Hawiah (H) and Tulu Kapi (TK) Projects based on discounting at 8%: recoverable JORC Resources as reported, Consensus metal prices per: S&P Analyst Forecast at 12 August 2023 Gold \$1,850/oz, Silver \$23/oz, Copper \$9,460/t, Zinc \$2,728/t, net cash flows after debt service and after taxes, Nil for expansion of project resources or any other discovery.

Tulu Kapi's modelling built independently for use by the project syndicate and is based on the Open Pit DFS (Definitive Feasibility Study) as updated for refinements in consultation with lenders, contractors and input pricing updates generally. KEFI management integrated underground mining based on internal Preliminary-Economic-Assessment (PEA) -level analyses.

Other KEFI projects are at various stages of feasibility study. Accordingly we present internal PEA based models. KEFI's current shareholders' beneficial interest in each project NPV was assumed to be 70% in TKGM and 25% in JQ & Hawiah. These are assumptions only and the exact beneficial interests will only be finalised upon funding of projects being completed.



Strong Operational Leadership



Eddy Solbrandt – COO

Eddy began his career in the mining industry in 1986 and has since worked in open cut and underground metalliferous mines, as well as in coal, gold and mineral sands in Australia, New Zealand, USA, Canada, Mexico, UK, Ukraine, Russia, Kazakhstan, Indonesia, Thailand, South Africa, Mozambique and Namibia.

Eddy is founder of GPR Dehler, an international management consultancy which specialises in productivity improvement for mining companies worldwide, especially in the areas of human resources development and performance improvement.

He is adept at providing swift assessment, analysis and development of solutions and strategies achieving strategic, for operational and financial objectives integrating process, people and technology. He is a seasoned facilitator experienced in designing and conducting strategy workshops.

Exploration Ethiopia – Jeff Rayner

Development Strategy– Rob Williams

Project Management – AK Roux

Ethiopia
Theron Brand MD
Abera Mamo- Country Director
Dr Kebede Belete – Director - Exploration

Saudi Arabia Brian Hosking – MD

Norman Green – Developments

Norman is a graduate mechanical and professional engineer with the key experience of having managed large mining and refining construction projects from concept to completion with more than 30 years experience in this field. Major projects Hillside Aluminium smelter, the Skorpion Zinc project and the Husab Uranium mine are included in his handiwork, as well as a number of pure deep level underground mines.

He founded and built Green Team International (GTI) into a successful project engineering firm providing or supporting construction implementation and other engineering support to mainly African mines. Projects studied or handled by GTI as the Project Implementation Team or "Owner's Team" included major gold, uranium, copper, nickel, iron ore and platinum projects in Namibia, South Africa, DRC, Peru and Madagascar.

Norman now conducts projects of special interest with his long-standing associates

14



Project Overview Resources 5Moz and Growing Growing Production from end-25

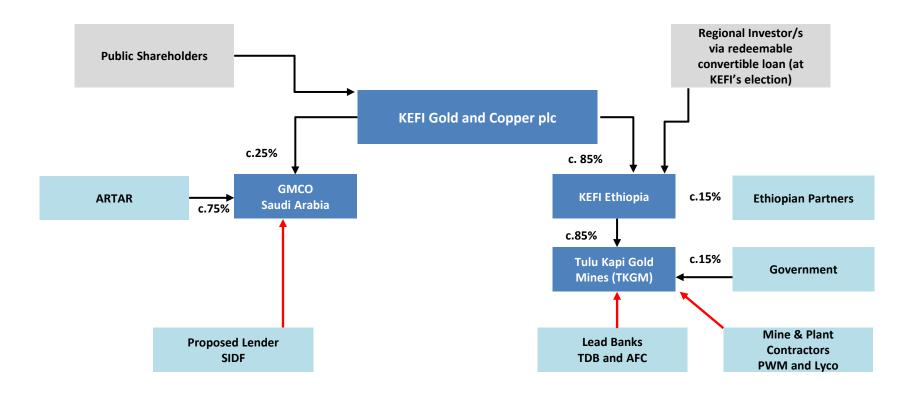


Development Projects				
<u>Project</u>	<u>Stage</u>	<u>Key Points</u>		
Tulu Kapi (Ethiopia)	Funding	Open Pit (OP) Reserve 1.0Moz @ 2.1g/t Au. Underground Resource (UG) at 5.6g/t Stage 1 Production at 144koz Au p.a. @ AISC \$957/oz over 8 years		
Jibal Qutman (Saudi Arabia)	DFS	Resource of 0.7Moz at 0.8g/t Au DFS evaluating OP/CIL development		
Hawiah (Saudi Arabia)	PFS	Resource of 29Mt @ 0.9% Cu, 0.9% Zn, 0.7g/t Au Potential OP contains 11Mt of the Resource Then UG similar but larger than AMAK's Al Masane Mine (market Cap +\$1B),		
Exploration Projects				
Tulu Kapi		High-grade UG resource open below OP		
Ethiopia Regional		Applications lodged for a number of selected targets in District		
Jibal Qutman and District		7 known deposits only drilled to a max depth of ~125m 2 new EL's along strike, drilling in progress		
Hawiah and District		Hawiah open at depth, drilling in progress Similar Cu-Au mineralisation at nearby Al-Godeyer satellite deposit		
Saudi Regional		14 EL's recently awarded including orogenic gold and VMS copper-gold-zinc-silver		



Syndicate Structure of Partners, Regional Investors Banks and Contractors





The beneficial interest percentages provided on this slide are indicative only as they shall only be finalised upon funding of the projects being completed and as to whether share issues are made at the parent, interposed holding company or operating subsidiary, The percentages on the slide represent the current expectation of KEFI management.



Current Project Status and 2023 Plans Tulu Kapi Gold



Q1 2023

- ✓ Costings update
- ✓ New mining contractor appointed
- √ Finance plan agreed
- ✓ All contracting, investment and lending terms updated
- ✓ Definitive agreements with contractors, equity investors, government agencies
- ✓ Lenders update their T&Cs for other parties to confirm documents

Q2-3 2023

- ✓ Signing of Final Umbrella Agreement for Tulu Kapi project funding
- ✓ Principal government regulatory confirmation which included: Ministry of Finance, Mines Ministry and Central Bank
- Syndicate Board and Committee approvals
- Then can proceed to Finalise Community Preparations and Sign Final Definitive Documents between Individual Parties
- Then Obtain Independent confirmation of compliance with international banking standards with regard to:
 - Upgraded security systems in project area
 - Community preparations for resettlement and compensation
- Satisfy any administrative conditions precedent, e.g. insurances and tenure certification by Government

Q4 2023

- Trigger funds drawdowns starting with Equity, timed as required
- Commence construction in dry season after having prepared community and ordered the plant and equipment



Project Status and 2023 Plans Saudi Arabia



Jibal Qutman - Gold	Hawiah – Copper
2022 ✓ EL reissued in November 2022 ✓ 2 Els granted along strike	 2022 ✓ Resource increased to 29Mt (0.9% Cu, 0.9% Zn, 0.67g/t Au and 10.1g/t Ag) ✓ 5 other ELs granted in same belt
2023 ➤ Q2-3: ➤ Drilling to upgrade and expand resources ➤ Mine planning and Ore reserves	2023 ➤ Q2: ➤ PFS and Associated Studies ➤ Q3-4:
 Q4 Trigger Process for: Environmental permitting Project funding with Saudi Investment Development Fund Development Commitment 	 Start DFS Drilling to upgrade resources Metallurgical test work



Appendices-Ethiopia



Ethiopia - Tulu Kapi Gold Mine Full Funding Package Agreed In-Principle


- Closing Process Underway
- Financing to Cover Development plus Exploration





Tulu Kapi - an Excellent First Project





Uncontaminated site and community:

- No legacy social issues or abnormal expectations
- No legacy contamination of environment
- No artisanal interest or competition
- · A community that is keen to engage

Clean unspoilt ownership structure:

- No legacy interests or expectations
- Mining Agreement formalised stabilisation

Economic characteristics amenable to conventional mining project finance:

- +2 grams per tonne ie above-average grade
- Open pittable as stage 1
- Conventional process for metal recovery +90%
- Open ore-body with potential to grow

Bankers' Case carries the planned debt at \$1,200/oz which means it is robust at consensus gold prices of US\$1,800/oz per S&P

High ROI to equity from existing resources plus expansion is likely because orebody is open

Such deposits seldom sit alone: potential for exploration to add resources for development



Tulu Kapi Summary EconomicsAt Current Consensus Gold Price US\$1,850/oz



NPV, IRR & Valuation	
Leveraged IRR @ Construction Start To Other Equity Holders	40.7%
Leveraged NPV8% @ Construction Start to Other Equity Holders ¹	229.1
EBITDA (Average of first 3 production years)	142.5
Enterprise Valuation @ 3.5x EBITDA	498.6
Cash Cost Metrics	
AISC (US\$/oz)	957
AIC (US\$/oz)	1,199
Qtrly Ratios Senior Debt (Pre-Sweep)	
DSCR Ave	3.33x
LLCR Ave	2.51x
Cash Balances & Inventory	
Cash Built up in TK over life of mine	531.4
US\$ Gold Content of Ore On Hand at End of Production Year 3	136.1



Mine development has been stress tested by experts so that KEFI can deliver Ethiopia's first major modern mine





Security









Financial Model



Lycopodium

Environmental & Social

SN2WDEN

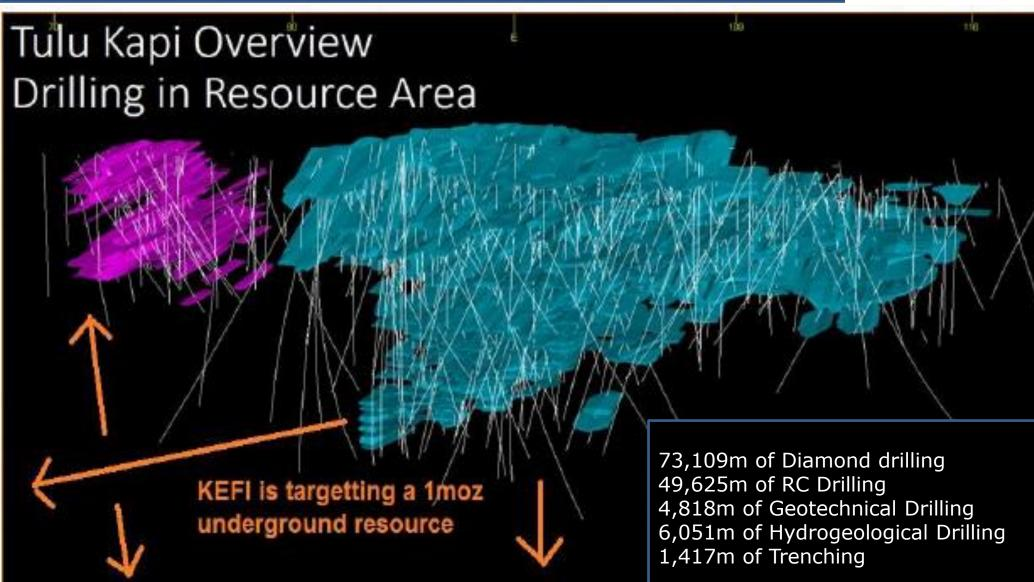
Definitive Feasibility Study

Resources & Reserves



Tulu Kapi: Well Understood 130,000 metres of Drilling Significant Underground Potential







We have Uncovered and Sampled the Deposit







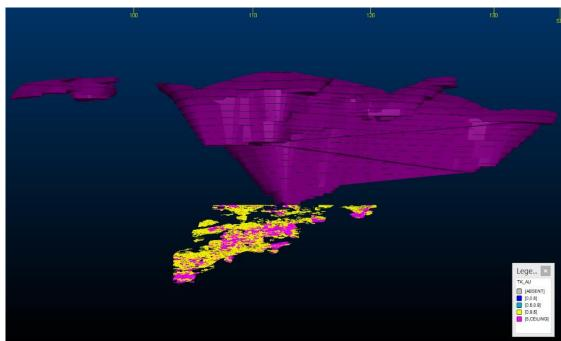
Tulu Kapi: Mine and Process Plant Design Completed





Above: 3-D image of plant designed for Tulu Kapi

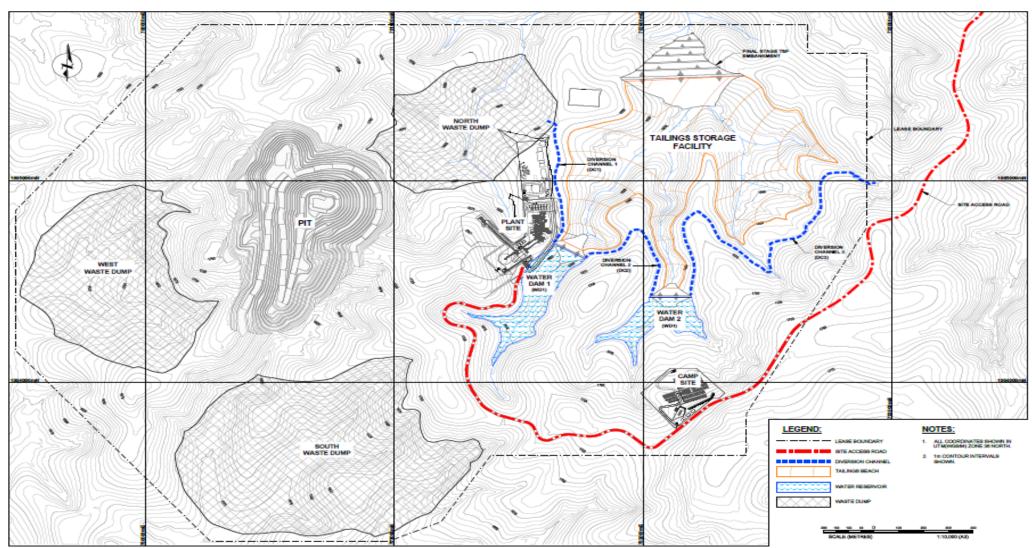
Below: 3-D image of open pit and underground deposit





Tulu Kapi Site Surface Layout








Tulu Kapi Site Open Pit at Surface Showing Adjacent Waste Dumps for Revegetation

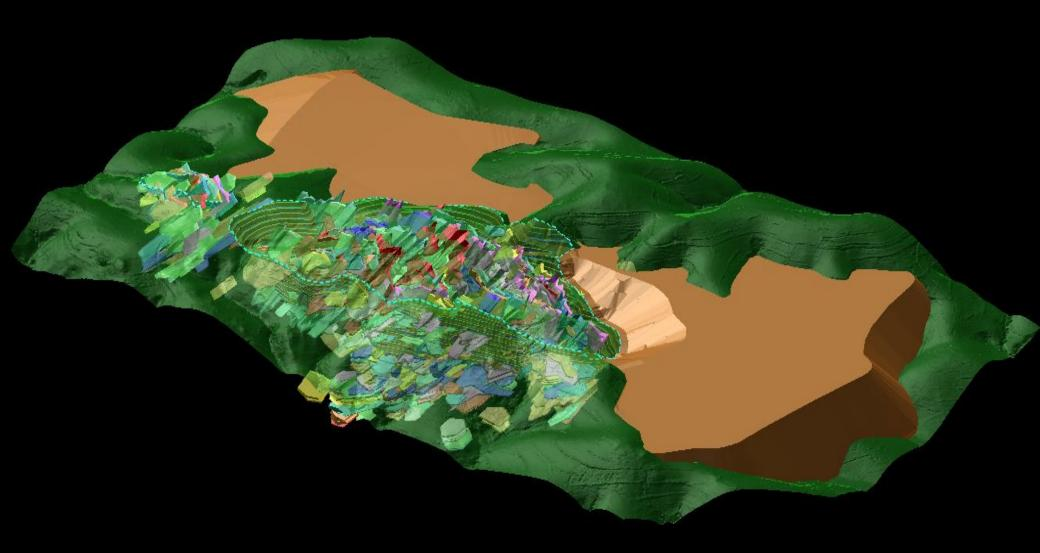






Tulu Kapi Open Pit Showing Mineralised Zones Below Surface








Long Section Showing Planned Underground Development to Access Ore Outside Open Pit







Appendices-Saudi Arabia



Saudi Arabia

2 Advanced Projects - Jibal Qutman Gold and Hawiah Copper-Gold Plus a Large Regional Portfolio





Saudi Projects

2023 Expected Milestones:

Jibal Qutman

- DFS
- Mining Licence
- Financing
- Start Construction
- Expand Resources

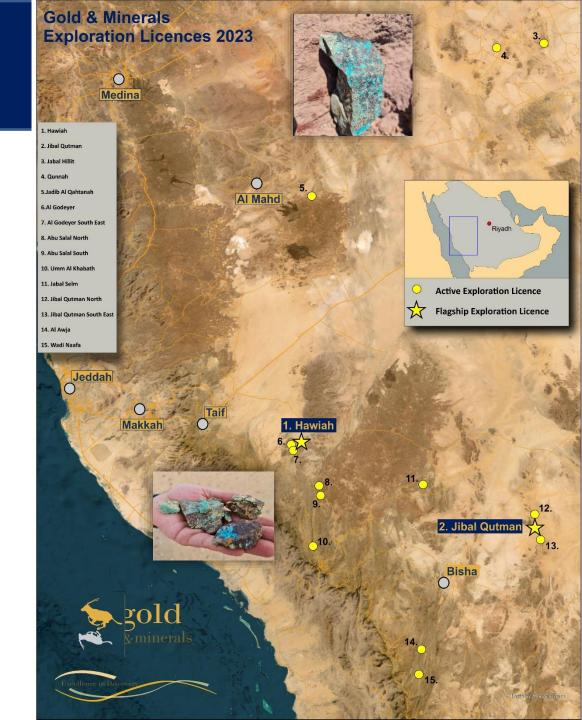
Hawiah

- PFS
- Trigger DFS
- Expand Resources

Regional Targets:

Initial Prospecting

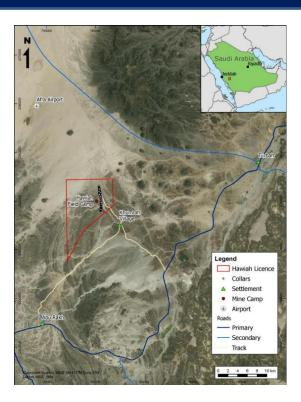
GMCO (ARTAR) holds 15 exploration licences and further applications (ELA's) covering +1000 km²





Hawiah VMS Project





Hawiah is well located close to major infrastructure and is expected to be brought into production in 2027 Hawiah was discovered in September 2019 and now ranks as one of the:

- top 3 major base metal projects in Saudi Arabia; and
- top 15th percentile VMS projects worldwide

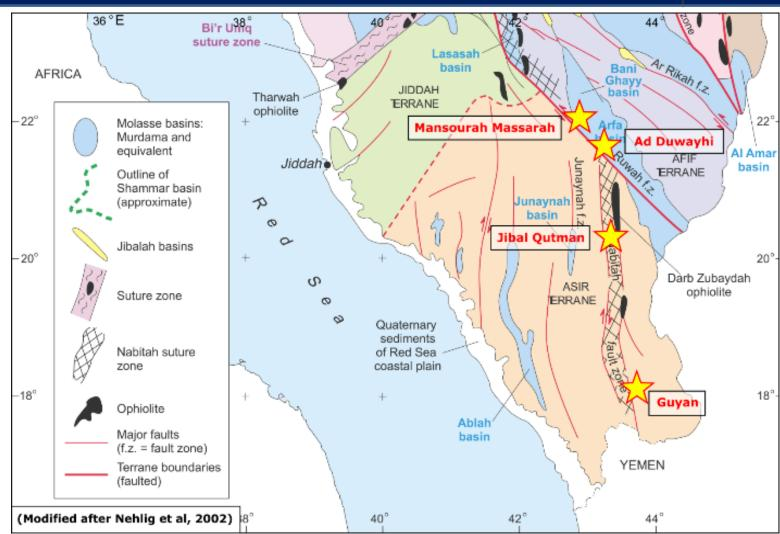




Jibal Qutman Gold Project



- Jibal Qutman is located in the southern portion of the Nabitah Suture zone (Nabitah-Tathlith), a shield wide belt hosting multiple ancient gold mines and known occurrences, as well as the major Ad Duwayhi and Mansourah-Massarah Gold Mines.
- 2012-2016 exploration programme defined a total resource of 733Koz Au (indicated and inferred).
- Three EL's cover 270km² of prospective strike
- Proposed Mining Licence application area covers 26km²
- Within this area there are several ancient workings and prospects for gold, with grab samples from the area showing areas or high-grade gold mineralisation.

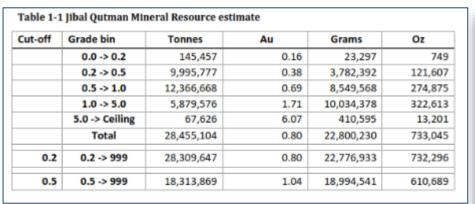


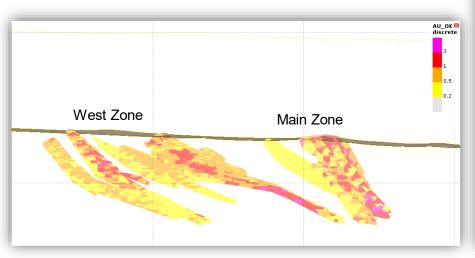


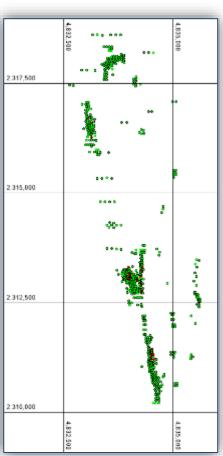
Jibal Qutman Geology and Resource



- Typical shear-hosted orogenic gold deposit comprising a weathered oxide zone and lower unweathered fresh ore body
- Resources are currently constrained to 7 open-pits
- Resource drilling has so far only been explored to a depth of ~125m and the orebody is open at depth





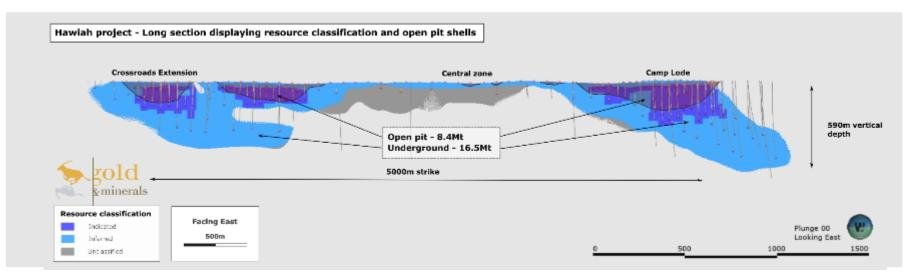




Hawiah Copper-Gold Project

Resource Statement and Classification





- Major greenfield discovery made in September 2019
- 42,000m drilling programme over 3 years
- Mineral Resource of: 29Mt at 0.89% copper, 0.94% zinc, 0.67g/t gold and 10.1g/t silver
- Current cost per Gold-equivalent discovery oz ~ US\$6/AuEq oz
- Further near-term resource expansion Al Godeyer, Hawiah Oxides and Central Zone
- Hawiah now ranks as one of the top 3 major base metal projects in Saudi Arabia and is targeted to be brought into production in 2027

	2021	2022
Total Resource	24.9	29.0
Cu Grade (%)	0.9%	0.9%
Au Grade (g/t)	0.62	0.67
Indicated Resource (Mt)	10.9	12.4
Inferred Resource (Mt)	14.0	16.5
Open Pit Resource (Mt)	8.4	11.1
Open Pit Grade (Cu %)	0.9%	0.9%
Open Pit Grade (Au g/t)	0.74	0.81
Oxide Resource (Mt)	0.7	1.2
Oxide Grade (Au g/t)	1.5	2.1
Transition Zone Resource	2.3	2.7
Transition Zone Grade (Cu %)	1.3%	1.2%

MRE as reported by MSA (Dec 2022) and SRK (UK) Dec 2021

Note 1 - Resource Price (2022 MRE reported by MSA) = \$9350 copper, \$3,300 zinc, \$1820 gold and \$26 silver

Note 2 - Resource Price (2021 MRE reported by SRK (UK)) = \$9200 copper, \$3,000 zinc, \$1820 gold and \$25 silver



New VMS Project

4 Horizons of a VMS System Exposed for the First Time at a Recently Granted Licence Abu Salal







Thank You





Email: info@kefi-goldandcopper.com



KEFI Gold and Copper Website: kefi-goldandcopper.com